



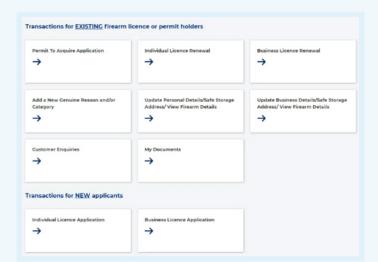
If you have a Gun Safe account or wish to create one, you can submit an enquiry through your Gun Safe account.

You will need the following:

- A MyServiceNSW Account
 (note: you must use your own MyServiceNSW account. You cannot submit an enquiry using another person's account.)
- Your firearms licence/permit number, if applicable.
- Any supporting documentation that you would like to include with your enquiry.

Step 1

- **1.** Log in to your Gun Safe account.
- 2. Click on 'Customer Enquiries'



Step 2

Customer Enquiries will display relevant information regarding the transaction. Please read the information contained on this page.

1. Click 'Continue' to proceed.

Enquiries may be uternitized to the Finzams Registry online. Prior to submitting your enquiry, please refer to the below information which may assist with your query. 1. Tracking an application: You can check the status of an application within your Cun Safe Customer Portal. Applications not submitted using Cun Safe can be checked online via the Public Register. 2. Submitting a new application. You can expely for a finams licence within your Cun Safe Customer Portal. Applications not submitted using Cun Safe can be checked online via the Public Register. 3. Submitting a new application. You can apply for a finams licence within your Cun Safe Customer Portal. 4. Anding a permile reason or category. You can add a genuine reason and/or category to your existing finams licence within your Cun Safe Customer Portal. 4. Anding a permile reason or category. You can add a genuine reason and/or category to your existing finams licence within your Cun Safe Customer Portal. 5. Updating your details: You can update your personal details, including your phone number, residential address, postal address and/or finams safe storage address, within your Cun Safe Customer Portal. 6. Submitting a Permit to Angolina - Firemer (PTA) application: You can submit a PTA application within your Cun Safe Customer Portal. 7. Submitting a Permit to Angolina - Firemer (PTA) application: You can submit a PTA application within your Cun Safe Customer Portal. 8. Request a Firemer Registration Certificate: You can submit a request for a copy of a registration or ertificate for a registrated firemen using the online form available on our website. 8. Request a Pouglaces Firemers Businers: You can submit a request for a copy of a registration or available on our website. 9. Request A Duplicate Firemers Registry website for further information. Additionally, you can keep informed by visiting our News and Events' page or our requestly Added Questions page. 9. The Application of the Safe Pouglace Pouglace Pouglace Pouglace Pouglace Pouglac





The customer details are based on your Gun Safe credentials.

The following sections are automatically pre-filled based on your Gun Safe Credentials

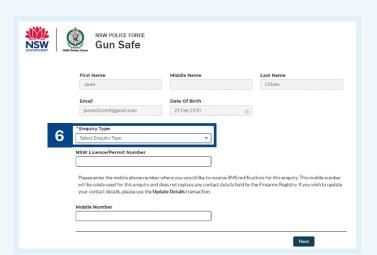
- 1. First Name
- 2. Middle
- 3. Last Name
- 4. Email
- 5. Date of Birth



6. Select the 'Enquiry Type' most relevant to your enquiry.

Step 4 Types' require a

Note: Some 'Enquiry mandatory NSW License/ **Permit Number to** be submitted.



Step 3

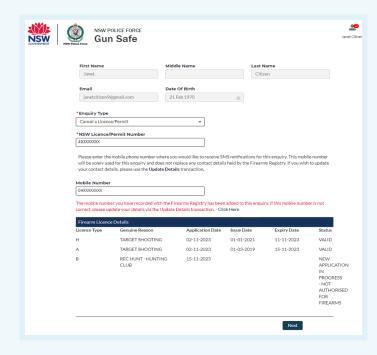




Step 5

- Enter your NSW Licence/Permit Number (if applicable).
- 2. If your NSW Licence/ Permit Number is valid, further information will automatically be displayed such as:
 - Licence Category
 - · Genuine Reason
 - · Application Date
 - · Issue Date
 - Expiry Date
 - Status
 - Mobile Number If you have a valid mobile number recorded with the Firearms Registry
- **3.** A message will be provided if your NSW Licence/Permit Number is not valid.

Note: If the mobile number recorded with the Firearms Registry is incorrect, click on the link displayed to update your mobile number via the 'Update Details Transaction'







Mobile Number - The mobile number will be used to send SMS notifications for your enquiry

- 1. If you have a valid mobile phone number recorded with the Firearms Registry and entered a valid NSW Licence/Permit Number, the mobile number will pre-populate into the 'Mobile Number' field.
- 2. If you would like to enter a different mobile phone number that is not recorded with the Firearms Registry, enter the mobile number in the field. To update your mobile number recorded with the Firearms Registry, click on the 'Update Details Transaction' link. If you have no mobile phone number recorded with the Firearms Registry, you can enter a mobile phone number in this field.
- **3.** If you did not enter a NSW Licence/Permit number, you can enter a mobile phone number in this field.

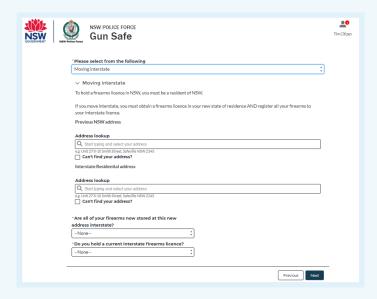
NSW POLICE FORCE Gun Safe		
relice Force		
First Name	Middle Name	Last Name
Janet		Citizen
Email	Date Of Birth	
janetcitizen9@gmail.com	21 Feb 1970	m
403X00000X		
	and does not replace any contact details held	tifications for this enquiry. This mobile numbe by the Firearms Registry. If you wish to updat
Mobile Number		
04000000000		
04000000		

Step 6

1. After selecting the enquiry type and completing the licence/permit validation (if applicable), click 'Next'.

Step 7

Note: Each enquiry type will present various questions that must be answered to progress with the enquiry.







- **1.** You can add any 'Final Comments' in this section. This section is not mandatory.
- 2. Click 'Next'.



Step 8

Upload Supporting Documents

- 1. Click 'Upload Files' or 'Drag and Drop Files' in this section.
- **2.** A maximum of 8 files can be uploaded.
- 3. Click 'Submit'.



Once you have submitted the enquiry, you will receive a reference number.
An acknowledgment email will also be sent shortly after submission.



SMS Notification

If you have a mobile number recorded with the Firearms Registry, you will receive a SMS notification if/when a response is sent.

The sender details of the SMS will be: 'NSWFirearms'.

You can view your email via your inbox or by logging into Gun Safe and viewing the case.

